Infrared heating – technology and applications

Green Heat Installer Engagement Programme

11 December 2024







Presenters

	Green Heat Installer Engagement Assistant Programme Manager, Energy Saving Trust	Presenter, Q&A Panel
Craig Herriott	Regional Manager, Flexel International	Presenter, Q&A Panel

Questions

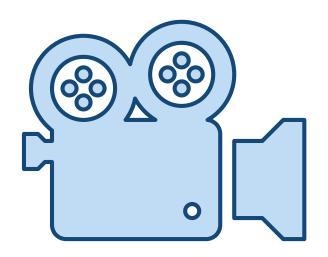
Type questions into the Questions pane of the control panel.

You can send in your questions at any time during the presentation.

These will be collected and addressed during the Q&A session at the end of the presentations.



Recording



This presentation is being recorded but your name and attendance are hidden from the recording.

The recording will be uploaded and will be made available to watch again.

Details of how to do this will be shared with you via email after the webinar has ended.

Have Your Say



There will be a brief anonymous poll at the end of our presentation and a short feedback survey after the webinar has finished.

Please complete this if you can so we can continue to improve the webinars we offer.

The Green Heat Installer Engagement Programme

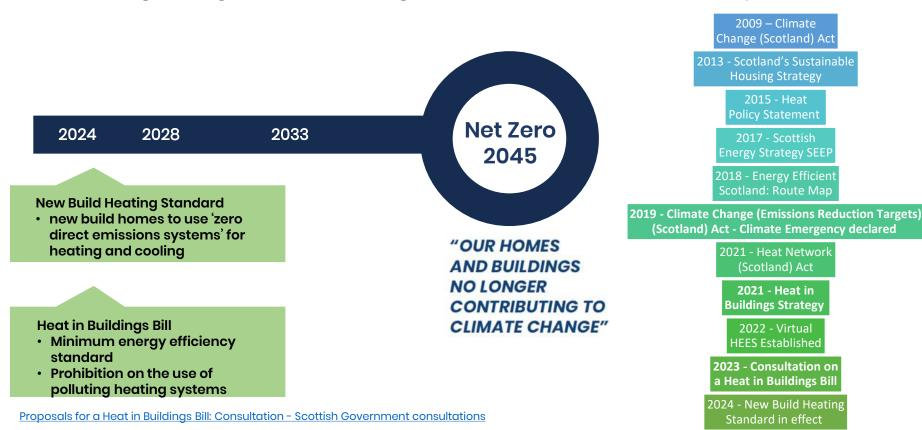








Reducing all "greenhouse gas emissions" to 100% by 2045



Heat in Buildings Bill Consultation

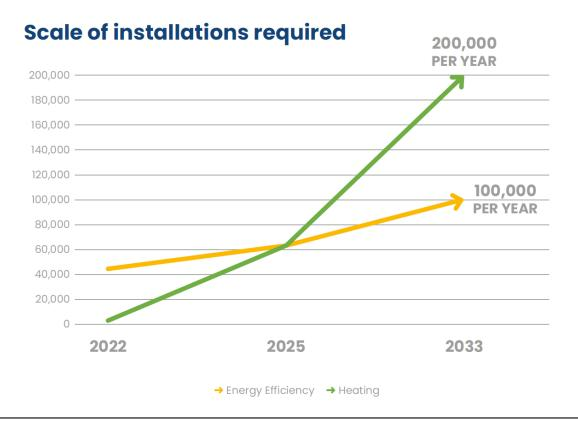
Domestic properties:

Proposals include setting a "Heat in Buildings Standard, which consists of two main parts:

- Prohibition on the use of polluting heating systems after 2045 and progressively at certain 'trigger' points before then.
- Make sure that homes meet a reasonable minimum energy efficiency standard by the end of 2028 (private rented sector) and end of 2033 (owner-occupiers).
- For the private rented sector, the property should meet this energy efficiency standard before the end of 2028 even if it has a clean heating system installed.
- For all other privately owned homes, the property should meet this
 energy efficiency standard by the end of 2033 unless the property has
 installed a clean heating system by then.



Domestic energy efficiency installations



Green Heat Installer Engagement Programme

- Develop resources for installers to benefit from
- Support installers to become a trusted voice to consumers
- Build awareness of policy developments in the industry
- Collate intelligence and feedback from the supply chain for the Scottish Government



Resources hub

Support hub for small businesses working on energy efficiency, heating systems and micro generation. Find research, case studies and online tools to...

Find out more



Green heat installer events

We organise networking events, webinars, workshops and information sessions. All free of charge. Find out more about our upcoming sessions.

Find out more



Skills, funding and certification

Discover the certification requirements as an installer or assessor looking to carry out work under various

Find out more



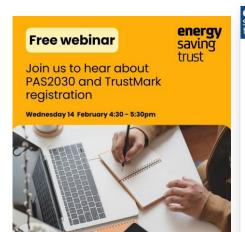
Funding for your customers

Energy Saving Trust helps consumers access funding to make energy efficiency improvements and renewable energy additions to their property.

Find out more

Online resources

- Procurement guide
- <u>Case studies to encourage the industry to upskill</u>
- Webinars
- Clean heat installer toolkits



energy saving trust

Energy Saving Trust toolkits



Insulation toolkit

Find out everything you need to know about becoming an insulation installer in Scotland.

Explore >



Heat pump installers toolkit

Find out everything you need to know about becoming a heat pump installer in Scotland.

Explore >

energy saving trust

Bid better for public sector contracts

Green Heat Installer Engagement Programme:

procurement auidance

A practical guide for small businesses wanting to access public contracts.



Green Heat Installer Engagement Programme – useful links



Email: GreenInstallerScotland@est.org.uk



LinkedIn Group: www.linkedin.com/groups/5139242



Email updates and quarterly newsletter subscription: bit.ly/2PSatkL



Website: energysavingtrust.org.uk/business/energy-efficiency/green-installer



Manufacturing in Scotland for over 45 years

Far Infrared Heating A Smarter Way to Warm Your Space

Craig Herriott - Regional Manager Scotland & NI








What is Far Infrared Heating?



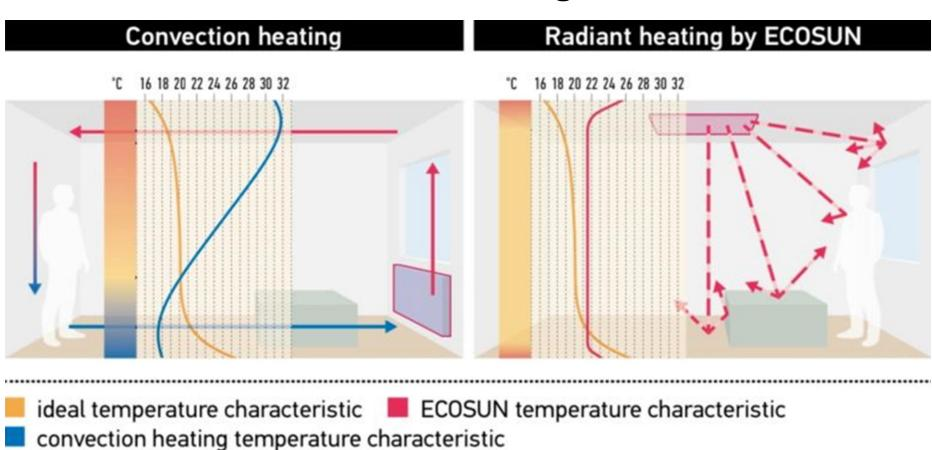








How Far Infrared Heating Works



Benefits of Far Infrared Heating



Far Infrared Product Options

Far infrared heating technology offers a diverse range of products suitable for various applications.

- 1. Far Infrared Heating Panels Wall-mounted panels: These are the most common type, offering a sleek and modern design. They can be easily mounted on walls to provide targeted heat. Ceiling-mounted panels: Ideal for large spaces, these panels can be discreetly installed on ceilings. Picture panels: These panels are used to add a photographic image to the glass panel. Mirror panels: Combine the functionality of a mirror with the warmth of a heater. Pet Cassettes: Used for cattery and kennels to keep animals warm.
- 2. Far Infrared Heating Underfloor Heating Film: These are used to heat floors, providing a comfortable and efficient heating solution.
- 3. Mirror Demista Pads: used to keep mirrors steam free in wetrooms.
- 4. Snake and Reptile Heating Pads: Used to maintain exotic pet temperatures.
- **5. Far Infrared Heating Blankets:** These blankets can be used to warm specific body parts, such as shoulders or knees.
- **6. Far Infrared Heating Saunas:** These saunas use far infrared technology to provide a relaxing and therapeutic experience.
- 7. Far Infrared Heating Lamps: These lamps can be used to provide localized heat in specific areas.

Installation and Maintenance

Installation

- Professional Installation: While DIY installation is possible, it is always highly recommended to hire
 a qualified electrician to ensure safe and efficient installation., especially at the fuse box and if a
 Contactor is required to be installed.
- Key considerations for installation:
- Placement: Wall-mounted: Ensure the heater is mounted at the correct height, avoiding direct eye contact with the heating element.
- · Ceiling-mounted: Consider the room's height and the desired heat distribution.
- Wiring: Correctly wire the heater to a suitable power outlet, following local electrical codes.
- Thermostat: Install a compatible thermostat to control the heater's temperature and energy consumption.

Maintenance

- Far infrared heaters are relatively low-maintenance. However, regular cleaning and inspection are essential for optimal performance and longevity.
- Cleaning: Power off and cool down: Ensure the heater is completely cool before cleaning.
- Gentle cleaning: Use a soft cloth or duster to remove dust and debris.
- Avoid harsh chemicals: Avoid using abrasive cleaners or solvents that could damage the surface.





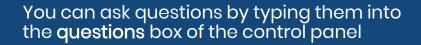
ANY QUESTIONS?

Craig Herriott
Regional Manager Scotland & NI

craig@flexel.co.uk 07377 357 708

www.flexel.co.uk

Q&A



Panellists:

Toby Ross	Green Heat Installer Engagement Assistant Programme Manager, Energy Saving Trust
Craig Herriott	Regional Manager, Flexel International



• Email: GreenInstallerScotland@est.org.uk

LinkedIn Group:
 https://www.linkedin.com/groups/5139242/

 Email updates and quarterly newsletter subscription:
 bit.ly/2PSatkL

• Website: https://energysavingtrust.org.uk/business/energyefficiency/green-installer/

 Heat pump and insulation installer toolkits: https://greenheattoolkit.energysavingtrust.org.uk/



